

POLK STATE COLLEGE 2017-22 STRATEGIC PLAN



**INNOVATION** 

**ENGAGEMENT** 

STUDENT SUCCESS

**COMMUNITY IMPACT** 

# INNOVATION

Generate, disseminate, and implement new ideas for the benefit of students, staff, and the community.

## ENGAGEMENT

Include all Polk State College stakeholders in student success.

## COMMUNITY IMPACT

Extend positive impact from campus to community.

POLK.EDU 863.297.1000

Polk State College is committed to equal access/equal opportunity in its programs, activities, and employment. For additional information, visit polk.edu/equity.

August 2017



Since 1964, Polk State College has provided affordable, accessible higher education to the Polk County community. Polk State's exemplary faculty and its many collaborative partnerships with local industries prepare students for the workforce and further academic study. Whether a student is just getting started or is starting over, Polk State's varied degree and certificate programs ensure a pathway to success. Over 92% of the College's students are Polk residents, and 70% of the College's 35,000 alumni have chosen to remain in the County. We are dedicated to Polk County and proud to serve this community because – **We are Polk.™** 



2.3x

On average, a Polk State graduate's wages are 2.3 times higher than the average entry-level wage for Polk County

### ONE CORPORATE COLLEGE

Clear Springs Advanced Technology Center

### TWO CAMPUSES

- Lakeland
- Winter Haven

### THREE CHARTER HIGH SCHOOLS

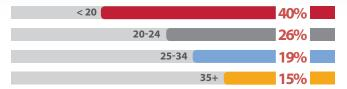
- Polk State Chain of Lakes Collegiate High School
  - Polk State Lakeland Collegiate High School
  - Polk State Gateway to College Collegiate High School

### **THREE CENTERS**

- Airside (East/West)
- Center for Public Safety
- JD Alexander Center

# **Student Demographics**<sup>1</sup>

# Age





**STUDENT** AGE

**AVERAGE** 

Annual Unduplicated Headcount: 16,018

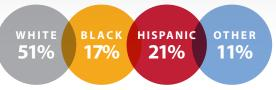
Annual Dual Enrollment Headcount **2,383** 

**1,584** First-Time-in-College Students

Part-Time Students **76**%

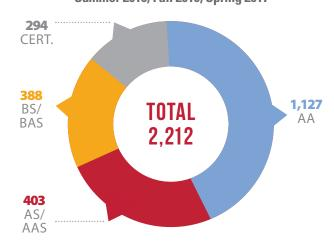
Full-Time Students **24**%

# **Ethnicity**



# **Annual Degree Completions**

**Summer 2016, Fall 2016, Spring 2017** 



**Indicators**<sup>3</sup>

95.5%

JOB PLACEMENT AND CONTINUING **EDUCATION RATE** 

52.9%

AVERAGE PERCENTAGE OF STUDENTS WHO COMPLETE IN 4 YEARS

**ASSOCIATE DEGREES** 

**BACHELOR DEGREES** 

**CERTIFICATES**/ OTHER PROGRAMS

# **DID YOU KNOW?**

**92%** of Polk State students have Polk County ZIP codes

**70%** of Polk State graduates remain in Polk County after graduation

**41%** of Polk State students receive Federal Pell Grants

**80%** of Polk State students graduate with zero student loan debt